CASIO_®

ΕN

CT-S100 Casiotone

Quick Start Guide

After reading this document, keep it in a safe place along with the warranty certificate. Be sure to read the "Safety Precautions" in the separate "READ THIS!" sheet, and use the product correctly.

For more detailed information about the product and its operation, visit the CASIO website by accessing the nearby QR code or the URL below.

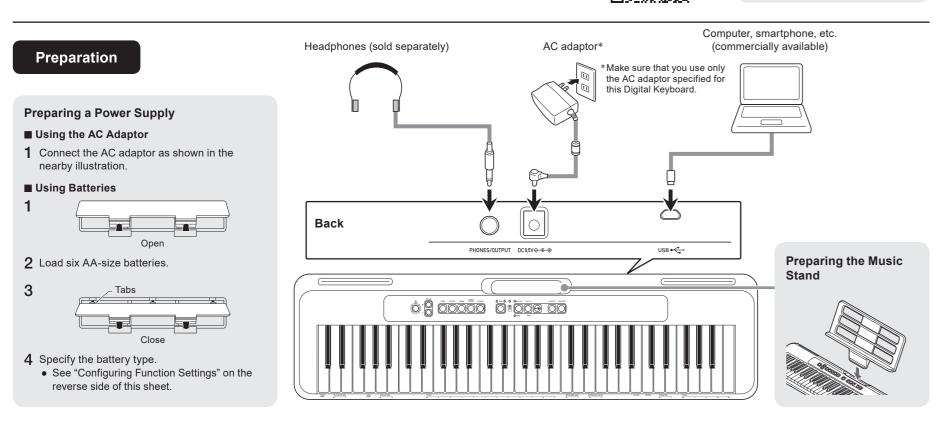
Available Information: User's Guide, Music Scores, etc.

https://support.casio.com/global/en/emi/manual/CT-S100/

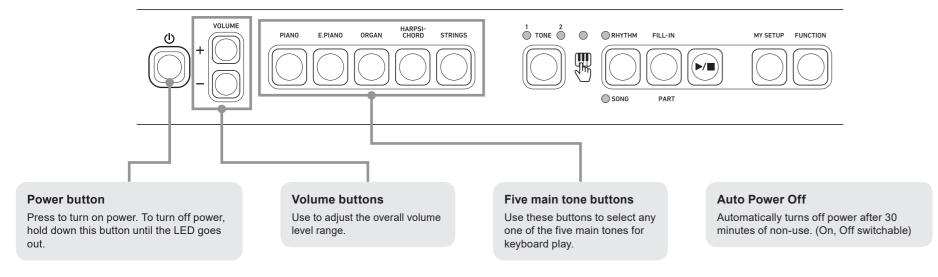


Included Accessories

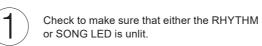
- Music Stand
- Leaflets
- READ THIS! SheetOther (Warranty, etc.)
- Items included as accessories are subject to change without notice.



Basic Operation



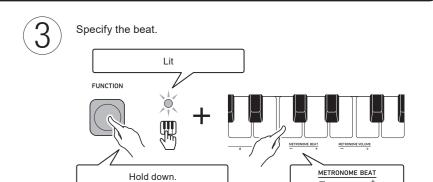
Sounding the Metronome



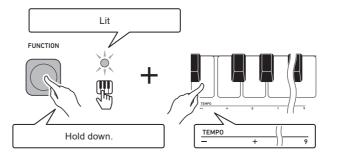


SONG

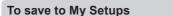




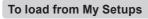
Changing the Tempo



Saving and Loading Instrument Settings



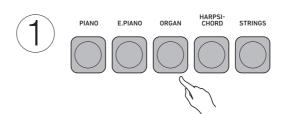


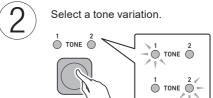




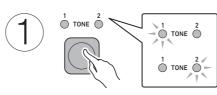
Selecting a Tone

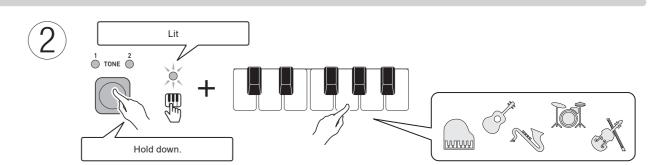
To select a main tone

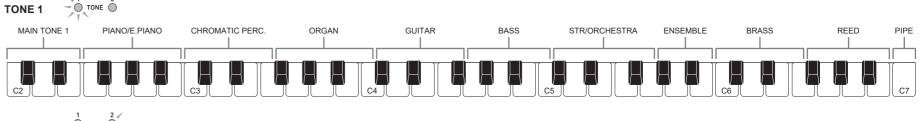


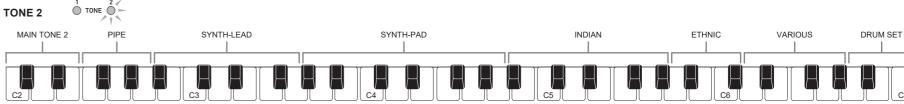


To use the keyboard to select a tone







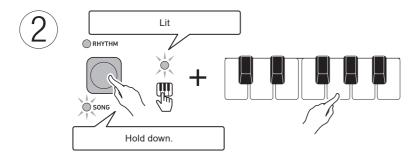




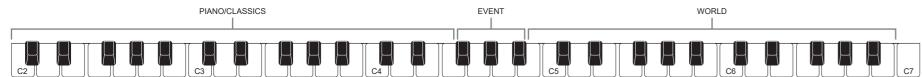




Press a number of times until the SONG LED is lit.



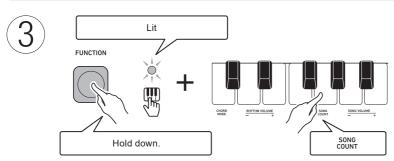
SONG



To play the song



To sound a count



To practice a particular part



One low-pitch beep: Normal playback

One high-pitch beep: Right-hand part muted for right-hand part practice Two high-pitch beeps: Left-hand part muted for left-hand part practice Three high-pitch beeps: Both-hand parts muted for both-hand practice

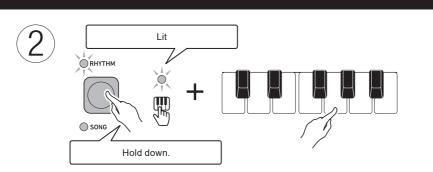


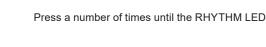
Playing a Rhythm



BALLAD

Press a number of times until the RHYTHM LED is lit.





To sound the accompaniment pattern with chords



To insert a fill-in

8 BEAT

Use the chord input keyboard to play chords.

LATIN



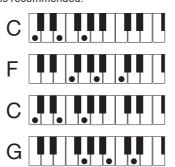
Chord input keyboard

Chord Progression Example

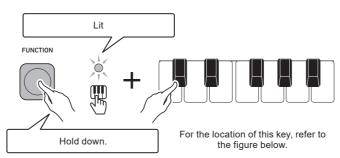
Input the following chords for the progression: $C \rightarrow F \rightarrow C \rightarrow G$

Inputting a chord when there is a change from one measure

WORLD



Configuring Function Settings

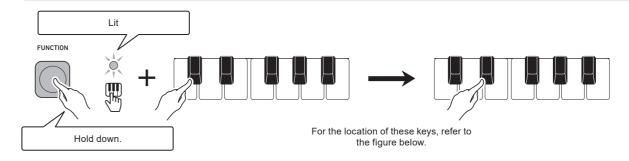


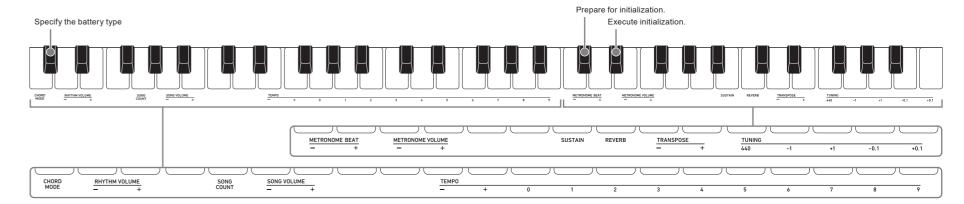
Example: To specify the battery type One beep: Alkaline batteries

Two beeps: Rechargeable nickel metal hydride batteries

• For information about functions, refer to the User's Guide available on the CASIO Website

To initialize a setting





Product Specifications

Model: CT-S100

Keyboard: 61 keys

Maximum polyphony: 32 tones Sound Source: 122 preset tones

Effects: Reverb (4 types, Off)

Metronome: Bell sound off, 1 to 16 beats; Tempo Range: 20 to 255

Song Bank: 60 preset songs; Part Off Function: Left-hand, right-hand, both-hand

Auto Accompaniment: 61 preset rhythms, chord input mode switching Demo Function: Looped play of all built-in Song Bank songs (60 songs)

Function Volume Adjustment: Metronome, Rhythm, Song

Other Functions: Transpose (± 1 octave; -12 to 0 to ± 12 semitones), Tuning (A4 = ± 415.5 to

465.9 Hz; Default = 440.0 Hz)

Input/Output Terminals: PHONES/OUTPUT jack: Stereo mini jack (3.5mm); USB port:

Power Jack: 9.5VDC

PIANO RHYTHMS

VARIOUS

Power Supply: 2-Way Power; 6 AA-size alkaline batteries or AA-size rechargeable nickel metal hydride batteries, Continuous operation: approximately 16 hours (alkaline batteries), approximately 13 hours (rechargeable nickel metal hydride batteries)*, actual battery life may be shorter depending on battery type, performance style, or operation environment; AD-E95100L AC adaptor (JEITA Standard, with unified polarity plug), 30-minute Auto Power Off (Can be disabled.)

* Measured values while using eneloop batteries. eneloop is a trademark of Panasonic Corporation

Speakers: 13 cm × 6 cm (oval) × 2 (Output: 2.0W+2.0W)

Power consumption: 9.5V === 5.5W

Dimensions: 93.0(W) × 25.6(D) × 7.3(H) cm (36 5/8 × 10 1/16 × 2 7/8 inch)

Weight: Approximately 3.3 kg (7.3 lbs) (Excluding batteries)

Specifications and designs are subject to change without notice

- Any reproduction of the contents of this manual, either in part or its entirety, is prohibited. Except for your own, personal use, any other use of the contents of this manual without the consent of CASIO is prohibited under copyright laws.
- IN NO EVENT SHALL CASIO BE LIABLE FOR ANY DAMAGES WHATSOEVER (INCLUDING, WITHOUT LIMITATION, DAMAGES FOR LOSS OF PROFITS, BUSINESS INTERRUPTION, LOSS OF INFORMATION) ARISING OUT OF THE USE OF OR INABILITY TO USE THIS MANUAL OR PRODUCT, EVEN IF CASIO HAS BEEN ADVISED OF THE POSSIBILITY OF SUCH DAMAGES.
- The contents of this manual are subject to change without notice.
- Company and product names used in this manual may be registered trademarks of others.

Declaration of Conformity

Model Number: CT-S100

Trade Name: CASIO COMPUTER CO., LTD.

Responsible party: CASIO AMERICA, INC.

Address: 570 MT. PLEASANT AVENUE, DOVER, NEW JERSEY 07801

Telephone number: 973-361-5400

This device complies with Part 15 of the FCC Rules, Operation is subject to the

following two conditions:

(1) This device may not cause harmful interference, and (2) this device must accept any interference received, including interference that may cause undesired operation.

A labels rating is affixed to the bottom of the product.

CASIO COMPUTER CO., LTD.

6-2, Hon-machi 1-chome Shibuya-ku, Tokyo 151-8543, Japan

> C MA1909-B Printed in China © 2019 CASIO COMPUTER CO., LTD.