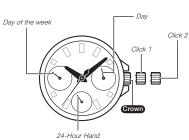
Operation Guide 5566

CASIO_®

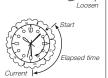
· Your watch may differ somewhat from the one shown in the illustration.



Crown Operations

Crown Operations Some water-resistant models (100 meters, 200 meters) have a screw-in crown. When you need to perform a crown operation, rotate it towards you to unscrew it. Then pull the crown out. Avoid applying undue force when pulling. The watch loses its water resistance while the crown is unscrewed. After performing a crown operation, fully screw the crown back in.

If your watch has a rotary bezel... You can rotate the bezel to align its ♥ mark with the minute hand. Then you will be able to tell how much time has elapsed since aligning the ♥ mark.

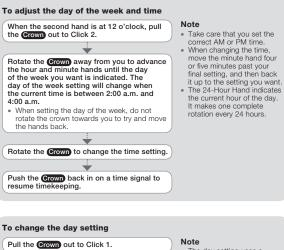


Crown

Specifications

•		
Accuracy at normal temperature (per month)	Battery type	Battery life
±15 seconds	SR920SW	Approx. 2 years

Specifications are subject to change without notice.



- Ż
- Rotate the Crown towards you to set the day.

÷ Push the Crown back in.

Note

- lote The day setting uses a 31-day month. Make adjustments for months of shorter lengths. Avoid changing the day setting between the hours of 10 p.m. and 2 a.m. Otherwise, the day setting may not change correctly at midnight.