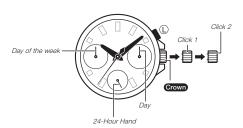
Operation Guide 5318/5456

CASIO®

· Your watch may differ somewhat from the one shown in the illustration.



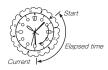
Crown Operations

Some water-resistant models (100 meters, 200 meters) Some water-resistant modes (100 meters, 200 meters) have a screw-in crown. When you need to perform a crown operation, rotate it towards you to unscrew it. Then pull the crown out. Avoid applying undue force when pulling. The watch loses its water resistance while the crown is unscrewed. After performing a crown operation, fully screw the crown back in.



If your watch has a rotary bezel...

You can rotate the bezel to align its \blacktriangledown mark with the minute hand. Then you will be able to tell how much time has elapsed since aligning the \blacktriangledown mark.



Specifications

Accuracy: ±20 seconds average per month

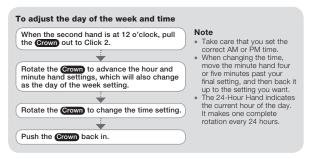
Illumination: 5318: Ultraviolet LED (light-emitting diode)
5456: LED (light-emitting diode)

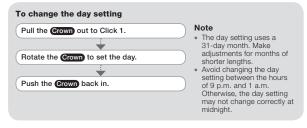
Battery: One silver oxide battery (Type: SR621SW) and one lithium battery (Type:

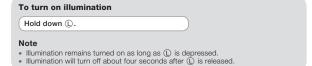
CR1616)

Battery Life: Approximately 3 years on type SR621SW and type CR1616 (assuming one 9-second illumination operation per day)

Always have both batteries replaced at the same time.







Illumination Precautions

- Illumination may be hard to see when viewed under direct sunlight.
 Frequent use of illumination runs down the battery.